

# BLUE RIDGE YURTS 2024 ORDER FORM



Blue Ridge Yurts 369 Parkway Lane South Floyd, VA 24091 (540) 745-7458

Information					
Name:	Date:				
Address:					
City:	State: Zip:				
Phone:	Email:				
Preferred Pick Up or Delivery Month:				_	
Shipping Address:					
City:	State:	Zip:			
Yurt		Price	Qty	Total	
16' Yurt (200 sq ft) with 7'4" Walls (Includes three window frames, one 36" doorway, plus a Duro-Last roof as standard features)			1		
Doorway (Choice of one)		Price	Qty	Total	
Frame Only (Use your own door instead of the 36" door we provide and s	save \$350)	-\$350			
☐36" Frame & Door (Our doors use Dura-Frame System)		\$0			
Windows (Quantity of 3)		Price	Qty	Total	
Vinyl Window(s) 40"W x 46"H		\$0			
Custom Sized Frame(s) (Built to fit window(s) you provide)					
Our 16' yurts can accommodate a maximum of six (6) wall features. Since one choose up to two (2) additional wall features (windows, doorways, stovepipe			d, this me	eans that you can	
Additional Options		Price	Qty	Total	
36" Door(s) with frame		\$950			
Up to 36" Frame(s) Only (You Provide Your Own 36" Door or window)					
Optional: └→ Add Door Awning to 36" doorway(s)					
Additional Vinyl Window(s) 40"W x 46"H		\$300			
8" Aluminum Stovepipe Insert		\$120			
Tinted Dome Upgrade - Bronze tinted acrylic dome instead of the standard clear dome.					
Fan Support - Allows hanging a ceiling fan from the compression ring.					
PCV rot-free band board					
1x6 Horizontal Perimeter Band (to finish flooring to, if not installed b	efore raising)	\$270			
Insulation Kit		Price	Qty	Total	
Insulation Kit for Walls & Roof					
Prodex Insulation Kit for Walls & Roof (Upgrade)	\$1,950				
$\hfill \square$ Insulation for each vinyl window (insulation panel velcroes to wall to	\$50 each				

# Window, Doorway and Stovepipe Insert Placement

Indicate where you would like to place features using this diagram. Be sure to mark locations for the wall features from the previous page including the standard windows, additional windows, additional doorways and stovepipe insert (if selected). Also note any doorways with door awning options.

### Mark items as follows:

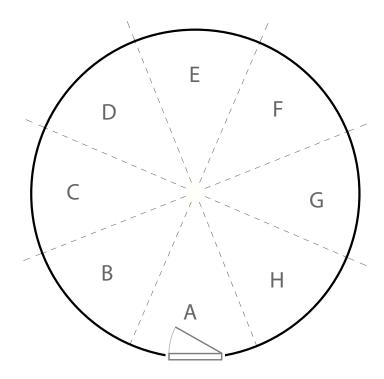
· Vinyl Windows: W

Doorway with 36" Door: D36
Doorway with 48" French Door: FD48

Glass Window Frame: GWDoor Awning Option: +AWStovepipe Insert: S

The primary doorway is always at the 'A' location. Features can be placed at half locations so long as they're not directly adjacent to other features. See the examples below for reference.

Other customizations may be possible, just ask!



Door / Window Measurements (Rough Opening Measurements in Inches)						
Diagram Section	Width	Height	Diagram Section	Width	Height	
A			Е			
В			F			
С			G			
D			Н			

# Examples

## Example 1

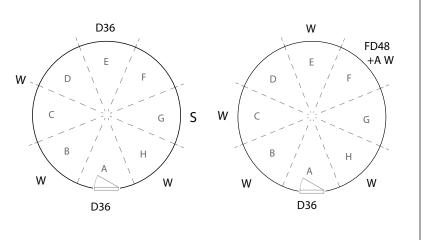
Illustrates locations one might choose for the following:

- Standard doorway is a 36" door
- One additional doorway with 36" door
- Three vinyl windows (standard)
- A stovepipe insert

# Example 2

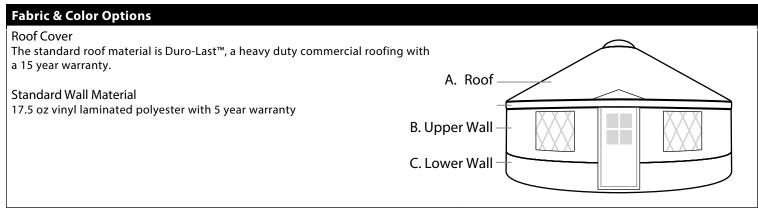
Illustrates locations one might choose for the following:

- Standard 36" door
- One additional doorway with 48" French door and awning
- Three vinyl windows (standard)
- One additional glass window



Example 1

Example 2



Indicate your fabric/color selections below.

You can refer to the following web page to view color swatches: www.blueridgeyurts.com/colors.htm

If there are particular colors you would like, please ask!

Duro-Last® Roof Material Option							
A) Roof - Duro-Last® (select one)							
Dark Gray		Light Gray		Tan		White	
Wall Material							
<b>B)</b> Upper Wall Col	or			<b>B)</b> Lower Wall Co	olor		
Designer White	Champagne	Stone Gray	Pewter	Designer White	Champagne	Stone Gray	Pewter
Brown	Terra-Cotta	Spruce	DK Green	Brown	Terra-Cotta	Spruce	DK Green
Teal	Cobalt Blue	Royal Blue		Teal	Cobalt Blue	Royal Blue	
You may choose a solid color or 2 color yurt. (Upper and lower band different colors)							

Shipping Options							
Check box to indicate local pick up or shipping option.	Pick Up Order						
	Ship Order						
Please understand that while we will assist you as much as possible, your destination.	you are responsible for pickup/shipping of the Yurt from I	Floyd, VA to					
Payment							
Enter the total of the preceding price columns here:	Subtotal						
Sales Tax (Based on point of delivery) Within Virginia 5.3% - Outside of Virginia No Tax	Add 5.3% Sales Tax, if applicable						
If paying by credit card* (check one): Mastercard Ussa							
Card Number: Expiration Date:	Add 3.5% Electronic Transaction Fee, if applicable						
* A 3.5% electronic transaction fee is added for any payments made by credit card. We do accept checks as an alternate form of payment.							
	Total						
A 50% deposit is required to confirm your order.  Balance owed upon delivery / pickup	Deposit  Balance Owed						
Sales Agreement							
I understand I will accept the goods and pay for them in accordance with the terms of the sale.							
I understand I am solely responsible for all building permits, building and /or safety codes (if applicable) in the installation of the Blue Ridge Yurt on my residential and/or commercial property.							
I understand I am solely responsible for assembly of yurt, provision of flooring and any other work/cost related to setting up my Blue Ridge Yurt.							
I understand Blue Ridge Yurts reserves the right to change, disc	I understand Blue Ridge Yurts reserves the right to change, discontinue or substitute materials.						
I understand the terms of sale are 50% down at time of order and the balance upon completion of the Yurt.							
I understand that I am solely responsible for pickup/shipping of the Blue Ridge Yurt from Floyd, VA to my destination.							
I understand that all Yurt sales are final.							
I understand I am holding harmless, indemnifying, and releasing Blue Ridge Yurts, LLC from all and any liability, accidents, and incidents that may occur from all and any use of the Blue Ridge Yurt.							
I hereby agree to order the Blue Ridge Yurt at the prices stated	and have read and agree to the terms of sale stated ak	oove.					
Customer Signature:							

Date: \_\_\_\_\_

Page 4